

Thursday 4:20pm Lyrical 1/2 "Thursday" (Miss Abby)



Costume Instructions:

- Tan Stirrup Tights
- Tan Turners
- Hair should be worn in a LOW ponytail with a side part on the LEFT. The hair elastic should match the hair color, not the costume.
- The hair clips should be next to the ponytail on the RIGHT side.
- The dresses have been steamed and should remain wrinkle free.

Thursday 4:25pm 5-8 Ballet" You Are My Sunshine" (Miss Rachel)




Costume Instructions:
• COMING SOON!

Thursday 4:30pm 4-6 Combo "Worth More than Gold" (Miss Mary Jo)



Costume Instructions:
• COMING SOON!

Thursday 5:20pm Lyrical 3 "The Climb" (Miss Abby)



Costume Instructions:

- Tan Stirrup Tights
- Tan Turners
- Be sure to secure the back neck closure.
- Hair should be worn in a LOW ponytail with a side part on the LEFT. The hair elastic should match the hair color, not the costume.
- The Hair accessory shoud be securely fastened in on the RIGHT side of the pony.
- The dresses have been steamed and should remain wrinkle free.

Thursday 5:25pm Ballet 2"Circle of Life" (Miss Rachel)



Costume Instructions:

• COMING SOON!

Thursday 5:30pm 5-8 Jazz "What Dreams Are Made Of" (Miss Mary Jo)



Costume Instructions:

• COMING SOON!

Thursday 6:25pm Int/Adv Lyrical "Bluebird" (Miss Abby)





Costume Instructions:

- Tan stirrup Tights
- Tan Turners
- Secure back neck closure
- Hair should be worn in a LOW ponytail with a part on the LEFT. The hair elastic should match the hair color, not the costume.
- Securely fasten the Feather hairpiece in on the RIGHT side of the ponytail, higher up.
- Dresses have been steamed and should remain wrinkle-free.

Thursday 6:30pm Jazz 2"Get Up Offa That Thing" (Miss Mary Jo)



Costume Instructions:

• COMING SOON!